# THE OUTFLOWS AND THREE-DIMENSIONAL STRUCTURE OF NGC 6337: A PLANETARY NEBULA WITH A CLOSE BINARY NUCLEUS

MA. T. GARCÍA-DÍAZ, D. M. CLARK, J. A. LÓPEZ, W. STEFFEN, AND M. G. RICHER

Instituto de Astronomía, Universidad Nacional Autónoma de México Campus Ensenada, Ensenada, Baja California, 22800, México; tere@astrosen.unam.mx, dmclark@astrosen.unam.mx, jal@astrosen.unam.mx, wsteffen@astrosen.unam.mx, richer@astrosen.unam.mx

Received 2009 February 12; accepted 2009 May 11; published 2009 June 24

### ABSTRACT

NGC 6337 is a member of the rare group of planetary nebulae where a close binary nucleus has been identified. The nebula's morphology and emission line profiles are both unusual, particularly the latter. We present a thorough mapping of spatially resolved, long-slit echelle spectra obtained over the nebula that allows a detailed characterization of its complex kinematics. This information, together with narrowband imagery, is used to produce a three-dimensional (3D) model of the nebula using the code SHAPE. The 3D model yields a slowly expanding toroid with large density fluctuations in its periphery that are observed as cometary knots. A system of bipolar expanding caps of low ionization is located outside the toroid. In addition, an extended high velocity and tenuous bipolar collimated outflow is found emerging from the core and sharply bending in opposite directions, a behavior that cannot be accounted for by pure magnetic launching and collimation unless the source of the outflow is precessing or rotating, as could be expected from a close binary nucleus.

Key words: binaries: close - ISM: jets and outflows - planetary nebulae: individual (NGC 6337)

## 1. INTRODUCTION

To explain the complex morphologies and collimated outflows often observed in planetary nebulae, the presence of toroidal magnetic fields and binary nuclei is commonly invoked (see, e.g., García-Segura & López 2000; Soker & Rappaport 2000). However, from the observational standpoint, it has proven rather difficult to detect the firm supporting evidence for these theories. Recently, García-Díaz et al. (2008) have discussed the case of the planetary nebula NGC 1360 where the evidence of a strong stellar magnetic field has been detected and magnetohydrodynamical modeling has successfully reproduced its key kinematic and morphological features. In this work, we explore in detail the kinematic behavior and morphological structure of NGC 6337, a nebula where convincing evidence of the presence of a close binary nucleus exists. NGC 6337 (PN G349.3-01.1) appears as a thick ring with radial filaments and knots, a faint elliptical shell surrounds the ring or toroid, and a conspicuous pair of condensations bright in [N II] is located at P.A.  $-43^{\circ}$  on opposite sides of the ring. The core of this nebula has been identified from time-resolved CCD (Vband) photometry (Hillwig 2004) as a close binary nucleus with a period of 0.173 days. Hillwig (2004) assumes a primary mass of 0.6  $M_{\odot}$  to derive a mass for the companion star  $M_2 \leq 0.3 M_{\odot}$ and a binary separation  $a \leq 1.26 R_{\odot}$ . These characteristics indicate the possibility that the binary core underwent a common envelope phase.

A kinematic analysis of NGC 6337 has been made by Corradi et al. (2000) via two long slits across the nebula with position angles, P.A. =  $-39^{\circ}$  and P.A. =  $-75^{\circ}$ . From these data, they interpreted the ring-like structure as the waist of a pole-on bipolar planetary nebula (PN). They also identified the expanding caps, which they labeled as features A and B, located to the northwest and southeast, and detected limited regions of high velocity that they tentatively identified as corresponding to a point-symmetric bipolar outflow. Here, we extend that study by using 12 long-slit positions that fully sample the extent of the nebula and allow us to analyze in detail the strange structure of the line profiles and combine them with the morphological information to produce a morphokinematic three-dimensional (3D) model with SHAPE (Steffen & López 2006; http://www.astrosen.unam.mx/shape/) of the main nebula and its complex outflows that resolve the aspect-oriented complexity of this object.

The paper is organized as follows. In Section 2, we present the observations. In Section 3, we discuss the results. Section 4 describes the 3D SHAPE model of NGC 6337 and, finally, in Section 5 we summarize the results of this study.

## 2. OBSERVATIONS AND RESULTS

High-resolution spectroscopic observations and monochromatic images of NGC 6337 were obtained at the Observatorio Astronómico Nacional at San Pedro Mártir (SPM), México, on two observing runs on 2006 July 20 and 2007 June 20-23. These observations were taken using the Manchester Echelle Spectrometer (MES-SPM; Meaburn et al. 2003) on the 2.1 m telescope in a f/7.5 configuration. This instrument was equipped with a SITE-3 CCD detector with  $1024 \times 1024$  sq pixels, each 24  $\mu$ m on a side. We used a 90 Å bandwidth filter to isolate the 87th order containing the H $\alpha$  and [N II] nebular emission lines. Two times binning were employed in both the spatial and spectral directions. Consequently, 512 increments, each 0'.624 long, gave a projected slit length of 5'.32 on the sky. We used a slit of 150  $\mu$ m wide (= 11 km s<sup>-1</sup> and 1".9) oriented to a P.A. of  $-43^{\circ}$  for the majority of the observations and a P.A. =  $0^{\circ}$  for one pointing across the center of the nebula. All spectra and images were acquired using exposure times of 1800 s. The spectra were calibrated in wavelength against the spectrum of a Th/Ar arc lamp to an accuracy of  $\pm 1 \text{ km s}^{-1}$  when converted to radial velocity. Deep images of the field were also obtained with MES in its imaging configuration in three different filters: [N II]  $\lambda$  6584 Å, H $\alpha$ +[N II], and [O III]  $\lambda$  5007 Å with bandwidths of 10 Å, 90 Å, and 50 Å, respectively.




Figure 1. Images of NGC 6337 obtained with MES-SPM in the light of H $\alpha$ +[N II] (the left column), [N II]  $\lambda$  6584 Å (center), and [O III]  $\lambda$  5007 Å (right). These are displayed at two different dynamic ranges to show the rich structure of the nebula.

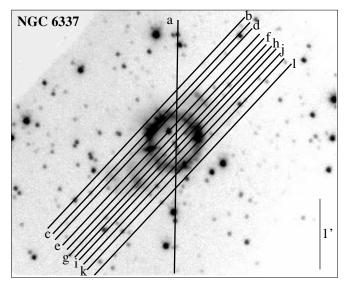


Figure 2. Location of each slit position is indicated and labeled on the [N II] image of NGC 6337.

We reduced the data using standard IRAF<sup>1</sup> tasks to correct bias, remove cosmic rays, and calibrate the two-dimensional spectra based on the comparison lamp spectra. All spectra presented in this paper are corrected to heliocentric velocity  $(V_{hel})$ .

Figure 1 is a mosaic of images of NGC 6337, namely  $H\alpha+[N II]$ ,  $[N II] \lambda$  6584 Å, and  $[O III] \lambda$  5007 Å. Since the original images are deep, with high signal-to-noise ratios, they are displayed at two different digital contrast levels to show the

rich structure of this nebula. In Figure 2, the slit positions are indicated and labeled on the [N II] image of NGC 6337 taken at SPM. We obtained 11 consecutive positions with a P.A. =  $-43^{\circ}$  across the nebula and one position at P.A. =  $0^{\circ}$  to encompass all its main components. The bidimensional emission line spectra or position–velocity (P–V) arrays from slit positions a–f are shown in Figure 3, and from g–l in Figure 4.

## 3. DISCUSSION

The images in Figure 1 show the bright main ring, its filamentary and knotty structure and the bright, low-ionization filaments located at the northwest and southeast of the ring, which are referred to here as caps. In addition, the H $\alpha$ +[N II] image shows a faint elliptical outer shell which is also observed in the [O III]  $\lambda$  5007 Å image where it displays a brightness distribution that resembles a slight "S" shape, sometimes associated with bipolar envelopes. A tenuous, high-speed, bipolar outflow that is clearly present in the long-slit spectra (see below) cannot be identified from these images and is revealed by the SHAPE modeling of the nebula to be associated with some of the diffuse material that surrounds the caps, most clearly seen in the [N II]  $\lambda$  6584 Å image.

In Figures 3 and 4, a mosaic of three individual bidimensional arrays is presented for each slit position. The observed H $\alpha$  and [N II] line profiles are on the left and the [N II] synthetic line profiles produced by the SHAPE model are on the right. The observed spectra shown are corrected for heliocentric velocity and the offset in declination is with respect to the central star. The heliocentric systemic velocity,  $V_{\rm sys}$ , is  $-70.56 \,\rm km \, s^{-1}$  calculated using slit g, which passes through the central star. This velocity is in good agreement with the velocity derived by Corradi et al. (2000) and Meatheringham et al. (1988).

The spectra clearly show the signature of a thick ring, or more properly a toroid, in the form of symmetric bright knots of emission that appear where the slit crosses it. The toroid shows

<sup>&</sup>lt;sup>1</sup> IRAF is distributed by the National Optical Astronomy Observatories, which is operated by the Association of Universities for Research in Astronomy, Inc., under cooperative agreement with the National Science Foundation.

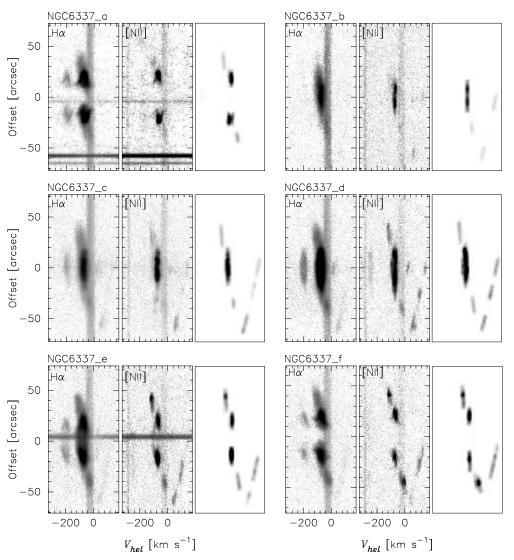


Figure 3. Mosaic of bidimensional position–velocity (P–V) arrays. For each slit position, there is a group of three P–V arrays, the observed H $\alpha$  and [N II]  $\lambda$  6583 Å line profiles, and the corresponding synthetic [N II] 6583 Å P–V array modeled with SHAPE. Slit positions a–f are shown here.

line profiles with a wedge-like shape indicating expansion of the section of the toroid facing the star, where line splitting is observed. For slit a, the average splitting in the [N II] line emission from the top and bottom sides of the toroid amounts to  $39.3 \text{ km s}^{-1}$  or  $19.7 \text{ km s}^{-1}$  of expansion velocity along the line of sight. There is some tenuous material close to the inner borders of the toroid that share this expansion, as revealed by the velocity ellipses in the [N II] line emission from slits e and j, which join the emission knots from the toroid.

The toroid shows a very slow projected radial expansion, in the order of only  $1-2 \text{ km s}^{-1}$  on average. This very slow radial expansion, together with the nearly perfect circular shape of the toroid, indicates that it has a very small tilt with respect to the plane of the sky ( $\leq 10^{\circ}$ ) and that we are looking at it nearly face on. A crude estimate of the deprojected expansion velocity for the ring yields about 11.5 km s<sup>-1</sup>, assuming a  $10^{\circ}$ tilt with respect to the plane of the sky. The angular outer radius of the ring is 24", adopting a distance D = 1.3 pc (Stanghellini et al. 1993) to NGC 6337, its linear radius becomes 0.15 pc  $\equiv 4.66 \times 10^{17}$  cm. These values yield a kinematic age for the ring of  $1.2 \times 10^4$  yr.

The toroid and its inner region contain high excitation gas, revealed by the presence of the He II  $\lambda$  6560 line emission.

Positions e, h, and i show a bipolar-type structure in the line emission of this ion. It is, however, interesting that the regions closest to the star, see slits a, f, and g, do not show projected He II emission, as if a cylindrical cavity perpendicular to the plane of the toroid is indeed fairly void of material close to the core. A cavity produced by an isotropic free-flowing-wind region would be expected to contain the high excitation gas at its edge and observable in projection over the star, which is not the case. The presence of this cavity is perplexing, and to discern its origin will require additional information and modeling (out of the scope of the present work).

The caps are readily recognized in the spectra as the knotty extensions located immediately outside the ring emission regions, prominent in slit positions e to i. They are reminiscent of FLIERS (Balick et al. 1993), though in this case they seem to be possibly related to mass ejections associated with the fast bipolar outflows. The cap to the northwest is blueshifted, and slit f that cuts across the center of this filament yields a heliocentric velocity  $V_{\text{hel}} = -44.9 \text{ km s}^{-1}$  with respect to  $V_{\text{sys}}$ . The corresponding velocities along the filament and just outside of it on both sides (slits d to h) show a decreasing trend in velocity from the northeast end of the cap to its southwest tip with values of  $V_{\text{hel}} = -47.0 \text{ km s}^{-1}$  (slit d),  $-45.1 \text{ km s}^{-1}$ 

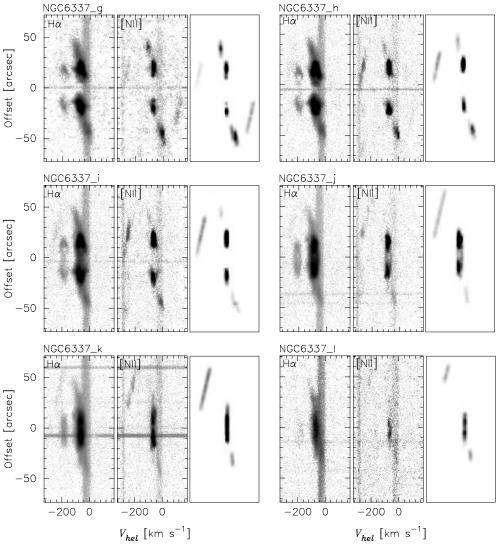


Figure 4. As in Figure 3, but for slit positions g-l.

(slit e), -40.6 km s<sup>-1</sup> (slit g), and -31.0 km s<sup>-1</sup> (slit h) with respect to  $V_{sys}$ . This effect might indicate that the filament that forms the northwest cap (and associated surrounding material) is twisted or tilted with respect to the sightline. The cap on the southeast is redshifted with respect to the systemic velocity and slit g yields  $V_{hel} = +64.7 \text{ km s}^{-1}$  for this region. The slits on either side of slit g, slits f and h, provide very similar values,  $V_{hel} = +64.9 \text{ km s}^{-1}$  and +64.8 km s<sup>-1</sup>, respectively with respect to  $V_{sys}$ . Considering the inclination angles with respect to the line of sight derived from the SHAPE model for the caps, their kinematic ages range from 1 to  $2 \times 10^3$  years, i.e., these are relatively young structures compared to the ring. The diffuse envelope material that surrounds the caps is apparent in the H $\alpha$ line profiles of Figures 3 and 4, where it is seen to follow the same velocity trend as the caps.

An outstanding feature of the [N II] emission line profiles in NGC 6337 is the very high-velocity components that run from  $V_{\text{hel}} = -210 \text{ km s}^{-1}$  to  $V_{\text{hel}} = +215 \text{ km s}^{-1}$  with respect to the systemic velocity,  $V_{\text{sys}}$ , corresponding to bipolar, collimated, jet-like outflows. Slits b–g show the line profiles with the redshifted components (east, southeast sides of toroid) spanning a range of  $-275 \text{ km s}^{-1} \leqslant V_{\text{hel}} \leqslant -214 \text{ km s}^{-1}$ , whereas slits g–l show those blueshifted (west, northwest sides of toroid) within a range

of +40 km s<sup>-1</sup>  $\leq V_{hel} \leq$  +145 km s<sup>-1</sup>. The line profile from slit g, which passes close to the central star, shows both sides of the high-speed bipolar outflow, covering a velocity range of over 400 km s<sup>-1</sup>. The high-velocity components in all slits display their maximum velocity close to the star and this decreases with distance from it, contrary to what is usually observed in the so-called Hubble flows where the outflow increases its velocity with distance from the source (see, e.g., Meaburn et al. 2008).

## 4. SHAPE MODELING

In order to disentangle the 3D geometry and kinematic structure of NGC 6337, we used the program SHAPE (Steffen & López 2006). SHAPE is a morphokinematic modeling tool that allows the user to reconstruct the 3D structure and observe spectral line profiles using expanding geometrical forms. SHAPE uses as reference monochromatic images and observed position– velocity diagrams to reproduce the 3D structure and kinematics of the object. Particles are distributed over a surface, or throughout a specified volume, and are assigned a specific velocity law and relative brightness. Several particle systems can be used and each can be assigned different velocity laws to form a complex



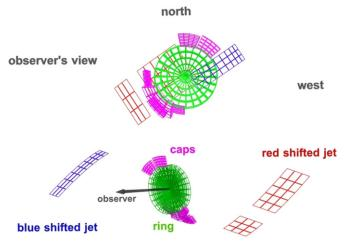


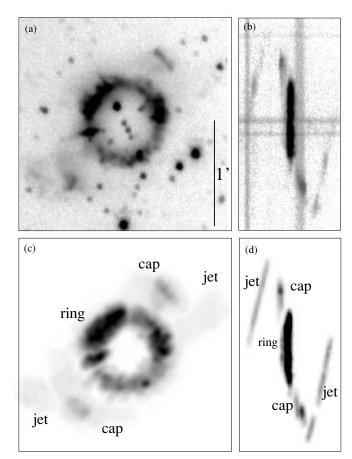
Figure 5. SHAPE mesh model of NGC 6337 before rendering, shown at two different orientations.

object. The resultant two dimensional (2D) image and spectral information are then rendered from the 3D model and compared with the real data.

To model NGC 6337, we used the [N II] image and positionvelocity spectra since all the main kinematic components are present here. Our model was built with a torus and conic surfaces for its knotty structure. Segments of spheres were used to model the caps. The bipolar collimated outflows were built from elongated cylinders, flattened and bent. The observations indicate that the projected width of the redshifted section of the bipolar outflow is slightly wider than its blue counterpart, and it has been modeled accordingly. This difference in widths may result from projection effects along the line of sight, such as a slightly twisted bipolar outflow, as may be indicated by the kinematic analysis of the northwest cap (see Section 3); however, since a projected twisting effect of the outflows cannot be disentangled from the emission line profiles of the collimated outflows, this potential twisting has not been considered in the model. Figure 5 shows the resultant 3D mesh of the model before rendering.

The results of the final rendered model are shown in Figure 6, where they are compared with the integrated observed data. Panel (a) shows the [N II] SPM image of NGC 6337 and panel (b) shows the sum of all of the observed spectral line profiles for slits b-l, simulating a slit equivalent to the width of the region sampled by slits b-l, but preserving the spectral resolution. Panels (c) and (d) show the corresponding rendered image and integrated synthetic P-V array from the same slits, b-l. The main structural components are labeled in the model image and integrated line profile. The individual rendered synthetic [N II] P–V arrays from the model are shown in Figures 3 and 4 next to the observed ones, where it is apparent that they provide a reasonable match in all instances. Finally, we present the 3Drendered representation of NGC 6337 in Figure 7 displayed at various viewing angles. The first frame is shown with the north rotated 43° counterclockwise, equivalent to having slits b-l aligned vertically. The next two panels are rotated on the y-axis by  $45^{\circ}$  and  $90^{\circ}$ , clockwise, respectively. As an additional test of the overall goodness of our model, we have produced synthetic line profiles from slits located at P.A. =  $-39^{\circ}$  and P.A. =  $-75^{\circ}$ , corresponding to those observed by Corradi et al. (2000), obtaining also a good match with their observations.

The present SHAPE model is able to reproduce the basic 2D morphology and the set of emission line profiles that provide a

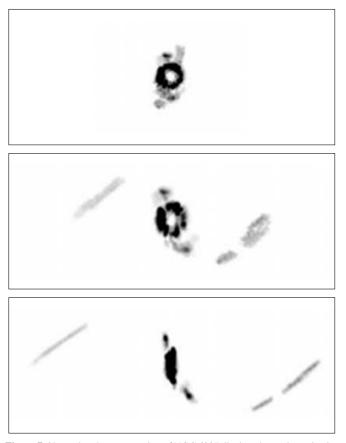


**Figure 6.** Top panels, frames (a) and (b), show the [N II] image of NGC 6337 and the integrated, observed [N II] P–V array from slits b–l. Lower panels, frames (c) and (d), show the synthetic image and integrated synthetic [N II] P–V array from slits b–l, modeled with SHAPE. The main components are labeled in both the image and the integrated line profile.

representation of the third dimension of the nebula through the radial velocity component. Slightly different geometric forms could have been used to build up the final model, but in the end there is only a very limited set of solutions that are able to replicate the complex P-V diagrams of this nebula. A key advantage of SHAPE for objects like NGC 6337 is its ability to model independent structures, each with its own velocity law, and then merge them into a single product. We have used velocity laws of the type  $v = k \cdot r/r_o$ , where k is a constant, r is the distance from the source, and  $r_0$  is the distance at which the velocity k is reached. The values for k and  $r_0$  have been chosen to match the observed velocities for the various components of NGC 6337 and to provide reasonable distance scales along the line of sight. However, the model cannot place restrictions either on, for example, the length of the bipolar collimated outflows or its detailed structure or on the thickness of the toroid or the precise distance of the caps from the toroid. Nevertheless, the present model allows a good understanding of the complex structure and outflows of this object that otherwise are rather difficult to visualize.

## 5. CONCLUSION

A thorough analysis of the kinematic structure and morphology of the planetary nebula NGC 6337 has been carried out. The nebula is composed of a conspicuous thick ring or torus and fast  $(V_{hel} \gtrsim 200 \text{ km s}^{-1})$  bipolar, collimated, outflows that bend in



**Figure 7.** 3D rendered representation of NGC 6337 displayed at various viewing angles. The top frame is shown with north rotated  $43^{\circ}$  counterclockwise, equivalent to having slits b–l aligned vertically. The next two panels are rotated on the *y*-axis (defined along the vertical direction) by  $45^{\circ}$  (center) and  $90^{\circ}$  (bottom) clockwise, respectively.

opposite directions in a point-symmetric way. The ring does not seem to be the collimating agent for the bipolar outflows. The torus is slowly expanding radially, at a rate of only a few kilometers per second, and it also shows an internal expansion of  $\approx 12 \text{ km s}^{-1}$ . Thick rings or toroids are uncommon as main morphologies of planetary nebulae, although equatorial density enhancements, are common in axisymmetric nebulae such as ellipsoidal and bipolar. The faint outer envelope of the nebula seems to follow the emergence of the poloidal outflows silhouetted in projection, and it is likely that this envelope material is what remains of incipient bipolar lobes blown at an early stage of development of the nebula. In this case only traces of these lobes, close to the ring, remain since no additional indication of their presence is apparent in the narrowband images nor in the emission line spectra. The caps may be mass concentrations of this material that have been pushed aside by the collimated outflows in their way out or a late bipolar episodic event, given their shorter age.

Considering the current parameters derived by Hillwig (2004) for the binary core, it is likely that this underwent a common envelope episode that may have influenced the formation of the equatorial density enhancement into a thick ring. The region close to the core appears as a cylindrical cavity void of material; it is unclear how this cavity may have formed. The rich, knotty structure apparent in the thick ring has most likely resulted as a consequence of instabilities produced by the erosive interaction with the radiation field and winds from the core throughout the evolution of the system. We confirm the suggestion by Corradi et al. (2000) of the presence of a point-symmetric, bipolar, collimated outflow; SHAPE modeling of our data has revealed the structure of such a jet for the first time. Although the binary interaction may have spun up the white dwarf central star, favoring a magnetic launching and collimation of the outflows, it is unlikely that a magnetohydrodynamic mechanism can be solely responsible of the extreme bending of the bipolar, point symmetric, collimated outflows. García-Segura & López (2000) have shown in these cases that although point-symmetric structures can be obtained from MHD models, the collimated outflows interact with the inner walls of the wind blown lobes to form point-symmetric structures, as in the case of the planetary nebula Hb 5. The extreme characteristics of the bipolar, collimated outflows in NGC 6337 require them to emerge from a rotating or precessing source, provided here in a natural way by the close binary core, in addition to an MHD collimating agent. With all these characteristics, NGC 6337 can be considered an archetypical example of the potential influence of a close binary core on the evolution of a planetary nebula.

M.T.G.-D. and D.M.C. gratefully acknowledge the support of postdoctoral grants from UNAM. This research has benefited from the financial support of DGAPA–UNAM through grants IN116908, IN108506, and IN108406 and CONACYT grant 49447. We also acknowledge the excellent support of the technical personnel at the OAN-SPM, particularly Gustavo Melgoza, Felipe Montalvo, and Salvador Monroy, who were the telescope operators during our observing runs.

#### REFERENCES

- Balick, B., Rugers, M., Terzian, Y., & Chungalur, J. N. 1993, ApJ, 411, 778
- Corradi, R. L. M., Gonçalves, D. R., Villaver, E., Mampaso, A., Perinotto, M., Schwarz, H. E., & Zanin, C. 2000, ApJ, 535, 823
- García-Díaz, M. T., López, J. A., García-Segura, G., Richer, M. G., & Steffen, W. 2008, ApJ, 676, 402
- García-Segura, G., & López, J. A. 2000, ApJ, 544, 336
- Hillwig, T. 2004, in ASP Conf. Ser. 313, Asymmetric Planetary Nebulae III, ed. M. Meixner et al. (San Francisco, CA: ASP), 529
- Meaburn, J., Lloyd, M., Vaytet, N. M. H., & López, J. A. 2008, MNRAS, 385, 269
- Meaburn, J., López, J. A., Gutiérrez, L., Quiróz, F., Murillo, J. M., & Valdéz, J. 2003, RevMexAA, 39, 185
- Meatheringham, S. J., Wood, P. R., & Faulkner, D. J. 1988, ApJ, 334, 862
- Soker, N., & Rappaport, S. 2000, ApJ, 538, 241
- Stanghellini, L., Corradi, R. L. M., & Schwarz, H. E. 1993, A&A, 279, 521
- Steffen, W., & López, J. A. 2006, RevMexAA, 42, 99